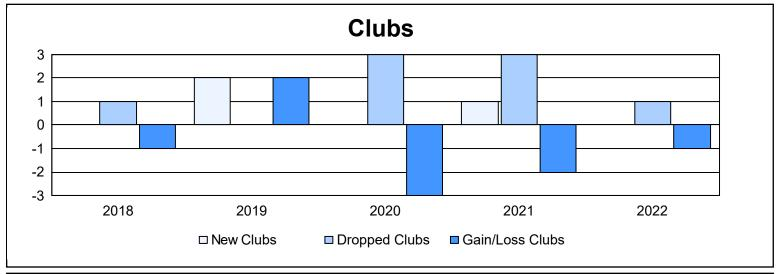
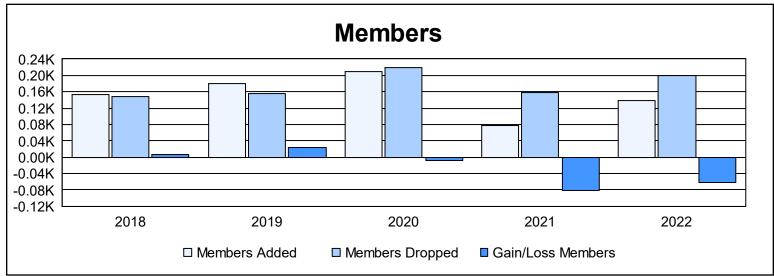
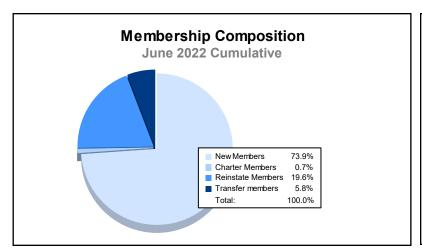
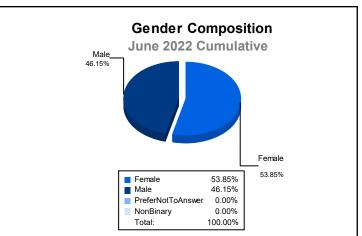
District LD 2 As of June 2022 Cumulative

Year	New Clubs	Dropped Clubs	Gain/ Loss Clubs	New Members	Charter Members	Reinstate Members	Transfer Members	Total Member Added	Total Members Dropped	Gain/ Loss Members
2017-2018	0	1	-1	152	0	1	1	154	148	6
2018-2019	2	0	2	123	53	1	2	179	156	23
2019-2020	0	3	-3	189	1	3	16	209	218	-9
2020-2021	1	3	-2	44	32	1	0	77	158	-81
2021-2022	0	1	-1	102	1	27	8	138	199	-61
Average	1	2	-1	122	17	7	5	151	176	-24









MBR0065 Page 2 of 2 10/11/2022 7:46:55AM